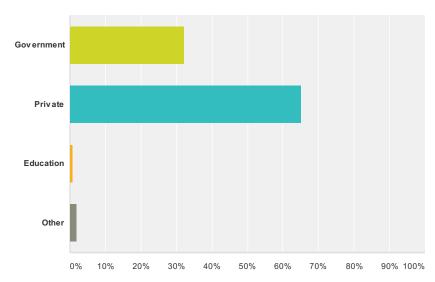
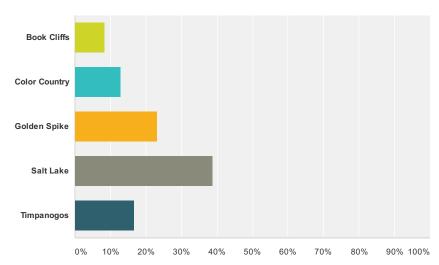
Q1 Employed by



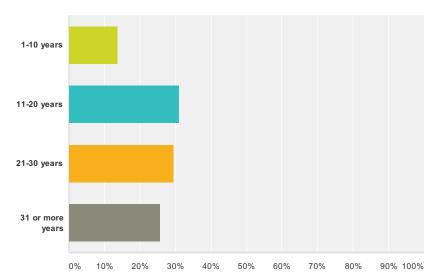
Answer Choices	Responses	
Government	32.11%	35
Private	65.14%	71
Education	0.92%	1
Other	1.83%	2
Total Respondents: 109		

Q2 Chapter



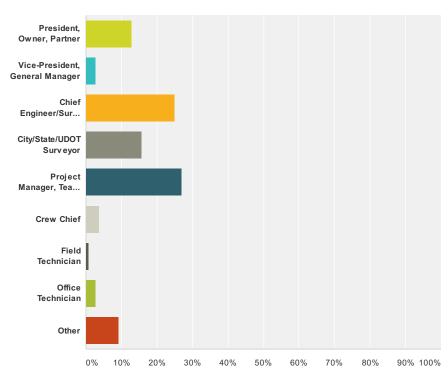
Answer Choices	Responses	
Book Cliffs	8.33%	9
Color Country	12.96%	14
Golden Spike	23.15%	25
Salt Lake	38.89%	42
Timpanogos	16.67%	18
Total		108

Q3 Experience



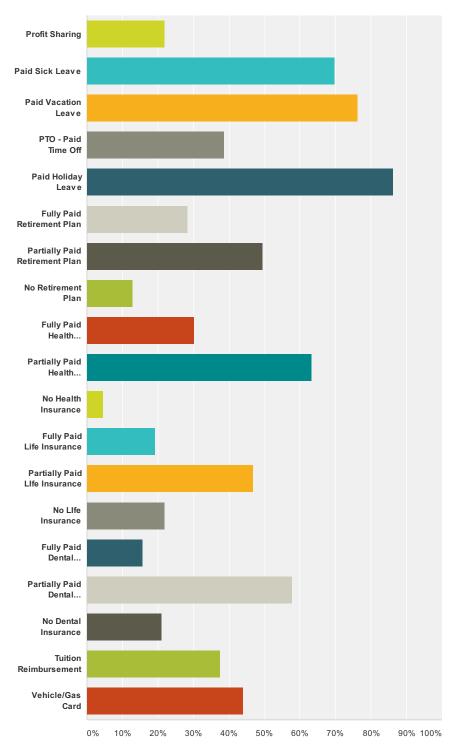
Answer Choices	Responses	
1-10 years	13.76%	15
11-20 years	31.19%	34
21-30 years	29.36%	32
31 or more years	25.69%	28
Total		109

Q4 Title or Position



swer Choices	Responses	
President, Owner, Partner	12.96%	1
Vice-President, General Manager	2.78%	
Chief Engineer/Surveyor	25.00%	2
City/State/UDOT Surveyor	15.74%	
Project Manager, Team Leader	26.85%	
Crew Chief	3.70%	
Field Technician	0.93%	
Office Technician	2.78%	
Other	9.26%	
ai		10

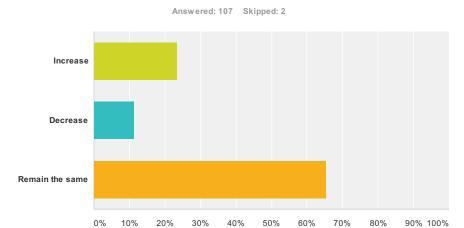
Q5 Benefits



swer Choices	Responses	
Profit Sharing	22.02%	24
Paid SickLeave	69.72%	76
Paid Vacation Leave	76.15%	83
PTO - Paid Time Off	38.53%	42
Paid Holiday Leave	86.24%	94
Fully Paid Retirement Plan	28.44%	31
	40 8407	

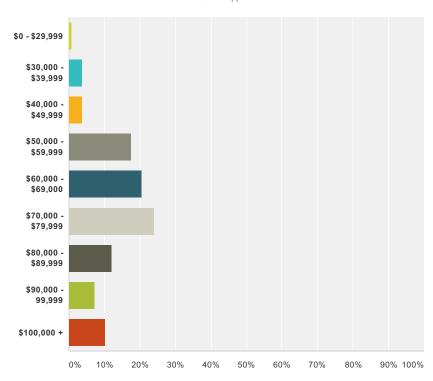
Partially Paid Retirement Plan	49.54%	54
No Retirement Plan	12.84%	14
Fully Paid Health Insurance	30.28%	33
Partially Paid Health Insurance	63.30%	69
No Health Insurance	4.59%	5
Fully Paid Life Insurance	19.27%	21
Partially Paid Life Insurance	46.79%	51
No Life Insurance	22.02%	24
Fully Paid Dental Insurance	15.60%	17
Partially Paid Dental Insurance	57.80%	63
No Dental Insurance	21.10%	23
Tuition Reimbursement	37.61%	41
Vehicle/Gas Card	44.04%	48
Total Respondents: 109		

Q6 Change in benefits from past year



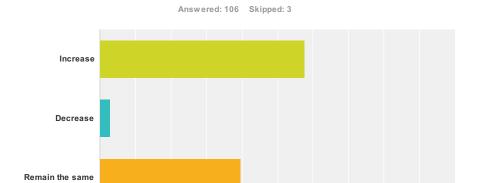
Answer Choices	Responses	
Increase	23.36%	25
Decrease	11.21%	12
Remain the same	65.42%	70
Total		107

Q7 Salary



Answer Choices	Responses	
\$0 - \$29,999	0.93%	1
\$30,000 - \$39,999	3.70%	4
\$40,000 - \$49,999	3.70%	4
\$50,000 - \$59,999	17.59%	19
\$60,000 - \$69,000	20.37%	22
\$70,000 - \$79,999	24.07%	26
\$80,000 - \$89,999	12.04%	13
\$90,000 - 99,999	7.41%	8
\$100,000 +	10.19%	11
Total		108

Q8 Change in Salary from past year



Answer Choices	Responses	
Increase	57.55%	61
Decrease	2.83%	3
Remain the same	39.62%	42
Total		106

40%

50%

60%

70%

80%

90% 100%

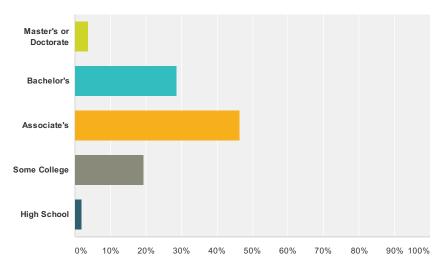
0%

10%

20%

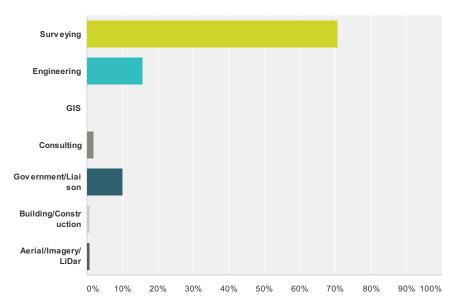
30%

Q9 Education



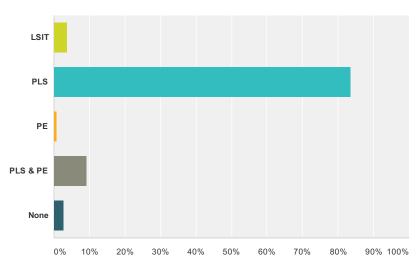
answer Choices	Responses	
Master's or Doctorate	3.70%	4
Bachelor's	28.70%	31
Associate's	46.30%	50
Some College	19.44%	21
High School	1.85%	2
otal		108

Q10 Principal Type of Work



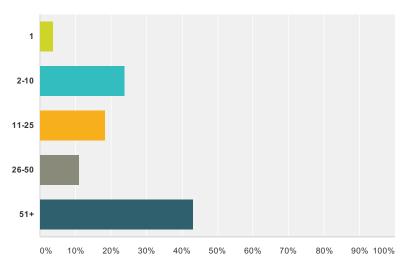
swer Choices	Responses	
Surveying	70.64%	77
Engineering	15.60%	17
GIS	0.00%	0
Consulting	1.83%	2
Government/Liaison	10.09%	11
Building/Construction	0.92%	1
Aerial/Imagery/LiDar	0.92%	1
al		109

Q11 License



Answer Choices	R	Responses	
LSIT	3	3.67%	4
PLS	8	33.49%	91
PE	0	0.92%	1
PLS & PE	9	9.17%	10
None	2	2.75%	3
Total			109

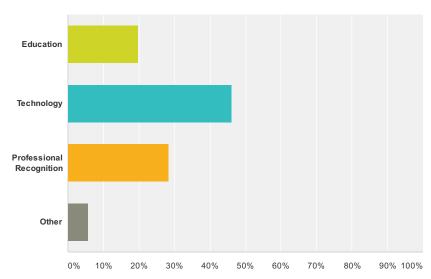
Q12 Organization size



Answer Choices	Responses	
1	3.67%	4
2-10	23.85%	26
11-25	18.35%	20
26-50	11.01%	12
51+	43.12%	47
Total		109

Q13 Greatest influence on the future of Surveying

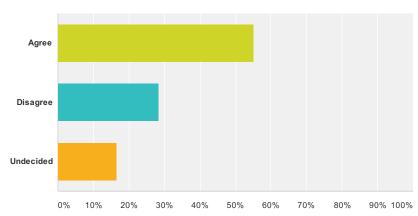




Answer Choices	Responses	
Education	19.81%	21
Technology	46.23%	49
Professional Recognition	28.30%	30
Other	5.66%	6
Total		106

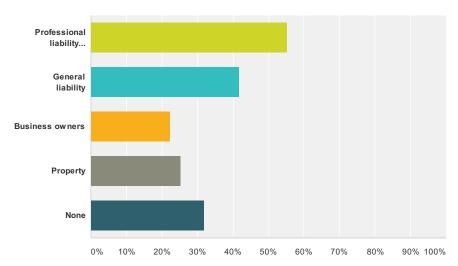
Q14 Proposed four-year degree





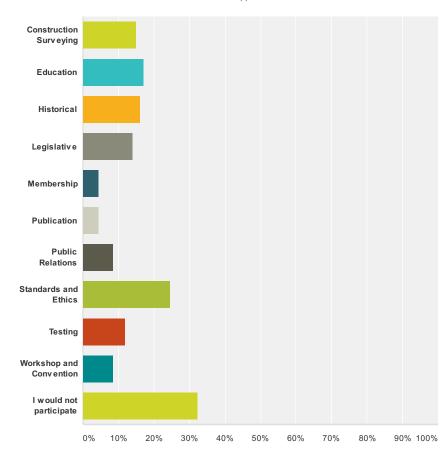
Answer Choices	Responses
Agree	55.05% 60
Disagree	28.44 % 31
Undecided	16.51% 18
Total	109

Q15 What type of insurance do you have?



nswer Choices	Responses	
Professional liability (errors and omissions)	55.34%	57
General liability	41.75%	43
Business owners	22.33%	23
Property	25.24%	26
None	32.04%	33
otal Respondents: 103		

Q16 If asked, I would serve on which UCLS committee (anonymous)



nswer Choices	Responses	
Construction Surveying	15.05%	14
Education	17.20%	16
Historical	16.13%	15
Legislative	13.98%	13
Membership	4.30%	4
Publication	4.30%	4
Public Relations	8.60%	8
Standards and Ethics	24.73%	23
Testing	11.83%	11
Workshop and Convention	8.60%	8
I would not participate	32.26%	30
otal Respondents: 93		